A guide to using

CHECKMATE'S

JOB CARD APP

FOR UNPLANNED MAINTENANCE MANAGEMENT

## 1. CONFIGURE YOUR PLANT



List of employees

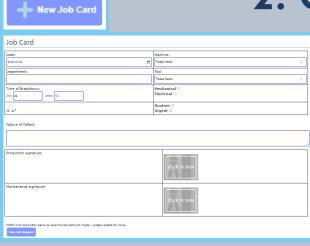


List of machines



When an unexpected breakdown or machine error occurs

## 2. OPEN A NEW JOB CARD




Create a new job card detailing the machine, tool, time & nature of the issue. Assign the task to an employee/ department and (optionally) have them sign the document to create accountability.

Once the issue is rectified

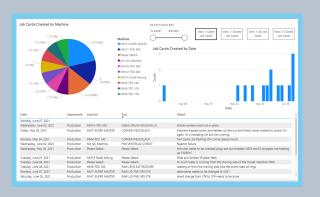
## 3. CLOSING THE JOB CARD

Have the artisan who was responsible complete a form, detailing the action taken, time taken, the cause of the breakdown and a suggestion to prevent recurrence.



View your job card metrics with our

## 4. REPORTING DASHBOARD



View metrics such as which machines are problematic and average job times per artisan. If you have any specific KPIs you would like to view, just let us know and we can create a customised dashboard to suit your specific needs.

